



Tables



Our Modular Table Systems meet the need for very flexible, easily reconfigurable tables. We offer a choice of three systems, each providing flexibility in a different way, so you can choose the solution that best meets your needs.

Our extensive selection of MFC and veneer finishes, top thicknesses and profiles, ensures that we can provide reconfigurable tables for every application.

training consulting adaptable





Fliptop Tables

Tables with a flip top that may be easily released using a onehanded pull-catch and pivoted through 90° from horizontal to vertical. Tops lock automatically when rotated back to horizontal. With tops "flipped" to vertical tables may be nested together, reducing the space needed for storage.

Moving tables through doorways from room to room with "flipped tops" is simple and convenient, minimising the risk of knocks and damage to both tables and doorways.

Sectional Tables

Tables in a variety of shapes and sizes, on removable legs, fixed or mobile frames, which may be used individually or linked together to form larger configurations. Versions with removable legs may be stored and moved on a mobile trolley.

Folding Tables

Rectangular folding tables that fold completely flat to minimise storage space when not in use. A linked D-end with folding support leg is also offered. Folding is simple, carried out with the tables upright, and requires no tools. Tables may be carried individually or stacked on a mobile trolley for easy relocation.

For our comprehensive range of specialist boardroom and conference tables, please see our Fulcrum brochure.

p12

p4





Fiptop Tables



easy to move – space saving – 'fast to flip'

We offer two frame styles: an inverted "T" shape and an inverted "Y" shape. The Y shape offers the added convenience that a user at the end of a table can pull up close to the surface and place their feet under the frame.

"T" frames are offered in zinc, slate or chrome, and are fitted with glides or lockable 50mm castors.

"Y" frames are finished in zinc, slate or chrome and are fitted with lockable 75mm diameter castors.

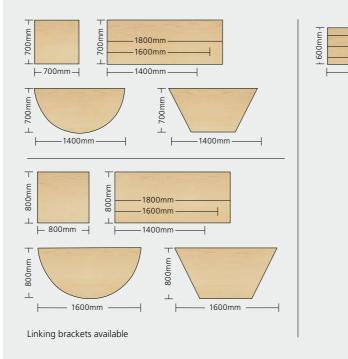
Top Shapes

Tops are available in rectangular, trapezoidal and D-end shapes, in a choice of widths and depths. Tops may be in 25mm MFC, or 25mm or 38mm veneer, with a choice of edge types and profiles.

1800mm

-1400mm-

_1200mm _____







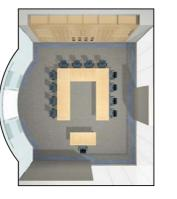



Finish options:

Slate, Zinc, Chrome

T-frame on lockable 50mm castors Finish options: Slate, Zinc, Chrome

Sample Configurations







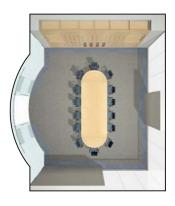
Quick-release Mechanism

With our new quick-release mechanism you unlock a table top simply by pulling a single-handed catch. The top locks firmly in place automatically when returned to horizontal.



Y-frame on lockable 75mm castors Finish options: Slate, Zinc, Chrome





Fliptop_{Tables}

4

0

25mm tops in maple veneer, with ebony detail lines: solid maple chamfer edge: on Y frames in chrome fitted with lockable 75mm castors.

HI



 \mathbf{O}

()



25mm tops in light oak veneer, square edge: on Y frames in zinc fitted with lockable 75mm castors.



OC

6

S







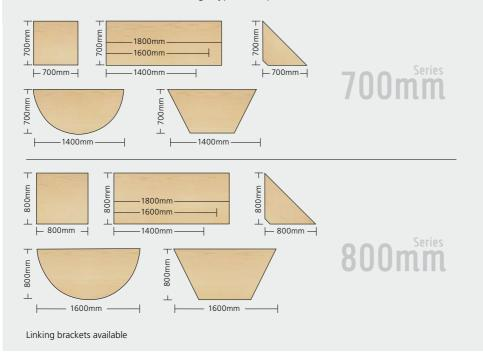
use individually – link into conference layouts – compact to store

We offer sectional tables either on Quick-fit round legs or on Bow legs, finished in zinc, slate or chrome. Bow legs may be specified either on glides or locking 75mm castors.

For convenient storage and movement of sectional tables fitted with Quickfit legs we offer a mobile trolley. Quick-fit legs can be removed in a matter of moments (without tools), and stowed under elasticated webbing strips fixed under the table top. Table tops with legs stowed can be stacked on the mobile storage trolley and wheeled wherever required.

Top Shapes

Tops are available in rectangular, trapezoidal, D-end and 90° link (freestanding) shapes, in a choice of widths and depths. Tops may be in 25mm MFC, or 25mm or 38mm veneer, with a choice of edge types and profiles.



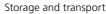
Frame Styles



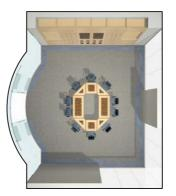
Slate, Zinc, Chrome

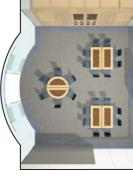
Bow legs on glides Finish options: Slate, Zinc, Chrome





Sample Configurations

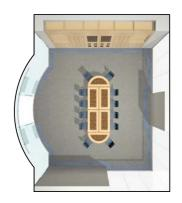






Quick-fit legs Finish options: Slate, Zinc, Chrome







38mm tops in maple veneer, with burr walnut inlay bounded by ebony detail line: solid american walnut wave edge: on bow legs in chrome fitted with lockable 75mm castors.





25mm tops in natural cherry MFC: with square edge: on quick-fit round legs in chrome.

16



No.

Folding Tables

fold flat – integral modesty panel – easy to store

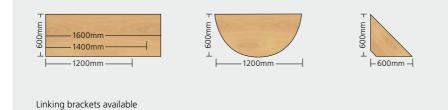


Folding Tables that fold completely flat to minimise storage space when not in use. Folding is simple, carried out with the tables upright, and requires no tools. Tables may be carried individually or stacked on a mobile trolley for easy relocation. Frames incorporate cable management risers and horizontal pass-through ports. Frames are finished in slate or zinc epc.



Top Shapes

Tops offered are rectangular, D-end and 90° link. Tops may be in 25mm MFC, or 25mm or 38mm veneer, with a choice of edge types and profiles.



Frame Colours




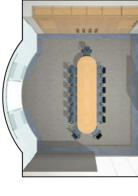


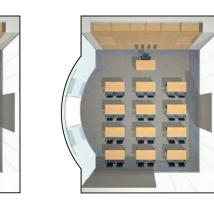




Sample Configurations










Finishes & Edge Options



Veneer and Metal Finishes Smoked Oak Wenge VENEER Macassar Gold Macassar Tan VENEER Cherry VENEER White Slate Zinc METAL METAL METAL

Colour accuracy - Due to variations in lighting and the limitations of the printing process, variations in colour may occur between the illustrations in this brochure and manufactured items. Samples of all our finishes are available on request from our Customer Service Department.

25mm top edge options

square edge



METAL

METAL

Available from:

The Chair Clinic Ltd Unit 1 Silverend IE Wedgebury Way Brierley Hill West Midlands DY5 3JT t: 01384-480030 sul e: sales@chairclinic.co.uk www.chairclinic.co.uk





Modular Tables are designed and manufactured in the United Kingdom.

